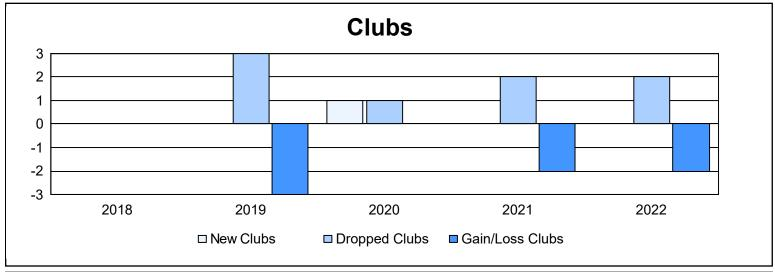
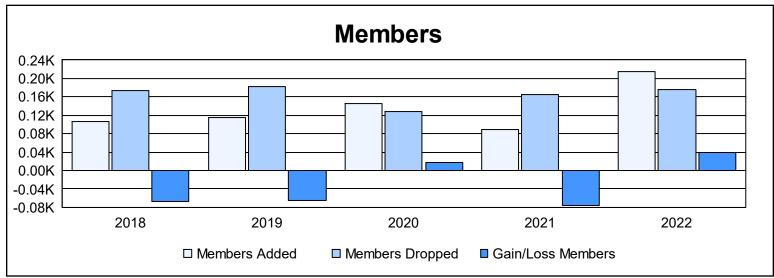
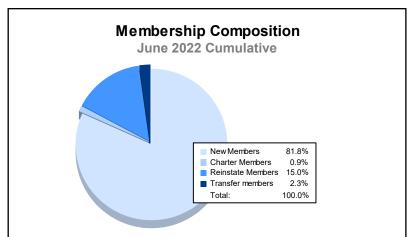
District 18 L

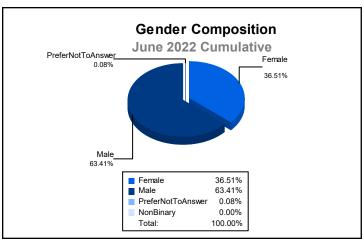
As of June 2022 Cumulative

Year	New Clubs	Dropped Clubs	Gain/ Loss Clubs	New Members	Charter Members	Reinstate Members	Transfer Members	Total Member Added	Total Members Dropped	Gain/ Loss Members
2017-2018	0	0	0	97	2	0	7	106	174	-68
2018-2019	0	3	-3	106	0	5	5	116	182	-66
2019-2020	1	1	0	111	25	4	6	146	128	18
2020-2021	0	2	-2	82	2	4	2	90	166	-76
2021-2022	0	2	-2	175	2	32	5	214	176	38
Average	0	2	-1	114	6	9	5	134	165	-31









MBR0065 Page 2 of 2 3/8/2023 9:27:22AM